
NEW YEAR, NEW STORY WITH beautiful trends





ROYAL CROWN

Turn the page over to know more about our royal legacy.





OUR STORY

Since 1979, Crown Laminates vaunts a legacy that celebrates innovation, cutting edge technology, craft, and expertise.

Our unceasing efforts with OEMs, architects, interior designers, and developers, together with an in-depth understanding of the market and its demands, has strengthened our product base and has helped establish Crown Laminates as one of the leaders in laminates, both domestically as well as globally.

Our state-of-the-art manufacturing facility with a production capacity of over 10 million sheets per annum that implements exacting standards and creates ace products, coupled with our company owned warehouse, ensures that our distributors and end clientele get exactly what they desire, when they need it.

With display showrooms across major Indian metros, dealerships of over 15000 pan India, and an international reach of over 60 countries, our blazing journey is poised to progress even further, and stronger.





ROYAL CROWN **DECORATIVE** LAMINATES



Our Decorative Laminates are produced by impregnating multitude of papers including tissue paper, decor paper, barrier paper, kraft paper with resin. The resulting sandwich is fused under heat and pressure. The fusion process creates strong bonds that contribute to our laminates' exceptional durability. The non - decorative side of the laminate is uniformly sanded by a highly advanced sanding machine which makes it better suited for adhesion. Aggressive quality control checks and procedures are incorporated in the manufacturing process to ensure a high quality product.

The range is carefully designed to fulfil huge range of applications from furniture to counter tops to kitchen cabinets, walk in wardrobe, bathroom drawers, office furniture, schools, hotels, living room panels, or greeting you at your door. Our decorative laminate brand is the ideal interior solution. From abstracts to wood grains, from textiles to stones, from gloss surface to textures, from vertical to horizontal applications, we have it all! Abrasion resistant, mild chemical resistant, diverse in finishes, easy clean nature of the product, makes our laminate perfect choice for surface decoration.

Other Brands

XYLEM

Xylem is a collection of our premium grade decorative laminates. Each laminate delivers inspiring, high quality and artistic excellence to define your style.

CROWN

Crown is our exquisite and cost effective range of laminates available in 0.80mm thickness. The range is carefully designed to fulfill huge range of applications.

Features & Benefits



Aesthetically Beautiful



Scratch Resistant



Solvent Resistant





Heat Retardant



Fire Retardant



Easy to clean & maintain





Interior Compacts


Qbiss is a high pressure structural laminate, built up from multiple layers of kraft papers to produce laminate in thickness ranging from 2mm to 25mm. It offers strong and speedy construction, saving of space, low maintenance and improved hygiene. It has a decorative face on both sides ideal for interior use in washroom cubicles, locker doors, wall panels and laboratory furniture.

With a density of 1.45gm/cm3, our compacts are impressively strong, damage resistant, and has remarkable structure stability, requiring no substrate support in thickness over 6mm. Our compact laminate conforms to EN 438: 4 and CE ratings and meets conformity with European consumer safety, health and environmental requirements.

Features & Benefits

- Made from Anti-Bacterial grade high pressure compact laminate panel confirming to EN 438
- Accessories made of Nylon Polyamide, Stainless Steel and Aluminium of International standards
- Available in standard and custom made dimension
- Wide colour range to choose from
- Hygienic and easily maintainable
- Durable and aesthetically appealing
- Fire Retardant
- Easy Installation
- Air Ventilation
- Space saving Partition panels are only 12mm thick as compared to conventional system like 150mm thick brick wall
- Light Weight
- Resistant to cigarette burns
- Exceptional water, humidity and high temperature resistance
- Scratch and Stain Resistance
- Anti Bacterial, Anti Fungal and Termite Resistant









CROWNXCL Exterior Compacts

XCL - Exterior Compact Laminate is a high pressure laminate, built up from multiple layers of kraft papers to produce laminate in thickness ranging from 2mm to 25mm. It has a decorative face on both sides layered with a UV protective film to safeguard the surface from the sun. It is ideal for Building Facades/Cladding, Balconies, Verandah, Outdoor Benches, etc. It is particularly suited to use in high humidity and high impact area.

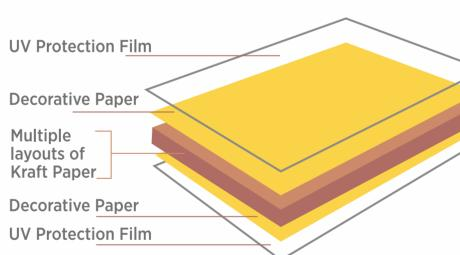
With a density of 1.45gm/cm3, our compacts are impressively strong, damage resistant, and have remarkable structure stability, requiring no substrate support in thickness over 6mm. CrownXCL conforms to EN 438: 4 and meets conformity with European Consumer Safety, Health and Environmental requirements.

Features & Benefits

- Decorative
- High Weather Resistant
- Optimal Light Fastness
- Scratch Resistant
- Solvent Resistant
- Impact Resistant
- Heat Retardant

Fire Retardant

- Easy to clean & maintain
- Sustainable
- Overall light weight structure and facade
- Quick and easy to assemble
- Increased sound proofing function (upto 15 Db)
- Decrease Air Conditioning costs
- Provide wall protection and heat insulation against atmospheric precipitation



OTHER PRODUCTS



Crown presents the Metal foil Series with variants to choose from different textures. These Laminates are specifically designed for vertical interior applications and work brilliantly as high lighters.



These Laminates are slowly gaining popularity due to its ability to retard and delay the spread of fire. These laminates can be used just about anywhere but are popular with schools and colleges.



These Laminates are manufactured with special resin formulations to make sure they don't conduct static electricity and typical applications range from IT offices, Call centres, Laboratories, Electronic industries and Pharmaceutical laboratories.

Phenolic Backers

Phenolic Backers are produced for application to unexposed surfaces and therefore these backers are devoid of any design over the surface unlike general purpose laminates.



This compact solid surface is manufactured from special phenolic resins. Due to the strength of compact laminate, it has properties of dimensional stability, water and weather resistance. The usage is usually in school benches, toilet cubicles, kitchen platforms, wall paneling and in other applications.

Chalk / Marker Laminates

Crown Presents Write-on laminates which constitute of marker and chalk grade laminates. Usage ranges any where from schools, colleges to offices and other work places.

Chemical Resistant Laminates

These Laminates have special additives and protective surface film that make them spot on for usage in laboratories, clinics and other pharmaceutical areas where interaction with chemical is a day to day affair.

Colour – Core Series

These Lamiantes are typically used in areas where the laminate's cross section is clearly visible and therefore the cross section and the design over the surface have the same colour.

Post forming Laminates

Post forming grade laminates are typically used in both vertical and horizontal applications and in interiors, where the laminate is required to form or roll over different radius over the surface of the substrate.



CERTIFICATIONS











European Standard EN 438













Sizes

1220 x 2440mm 1220 x 3050mm 1310 x 3050mm 1520 x 3050mm 1845 x 3670mm

Distribution

Pan India Product showrooms

Dealership of 15000+ pan India

Presence in 60+ countries

Warehouses round the globe

Range

2000 SKU's, 100+ Textures

Laminate Portfolio

20

100+new | 10+new designs textures



Quality

At the heart of it all is our Unparalleled Quality

Fully equipped Laboratory

State of the Art
Manufacturing unit owing to
45+ years of experience,
therefore we know what
we're doing and we do it well

Environment

We have invested in Wind & Solar Power to reduce our carbon Footprint.

Our product mixes are continually evolving to reduce our impact on the environment.

We are members of FSC, Greenguard. Etc.




SPOTLESS

Spotless is Royal Crown's finest Anti Finger Laminates collection. A surfacing material that is the interior's ultimate choice. A unique technology incorporated during the manufacturing process ensures that finger prints are almost never visible therefore significantly limiting the effort required for care and maintenance. This impressive and striking collection of Anti Finger laminates are smear, smudge, impact, scratch and heat resistant. It is perfect for the most demanding applications. The available colour palette is the complete solution for those with exclusive





705 AF ANTHRACITE



702 AF BLACK











COLORCOREMR






to Clean



13 MRCC FROSTY WHITE



19 MRCC RED



346 MRCC WINE

CATEGORIES

EXOTIC WOODS

DESIGNER WOODS
38-54

O3 STONES 55-73

TEXTURED WOODS

O 5 TEXTILES 97-103

06 MIRRORS 104-127

7 WOOD GRAINS 128-157

The ★ symbol indicates new designs.

EXOTIC












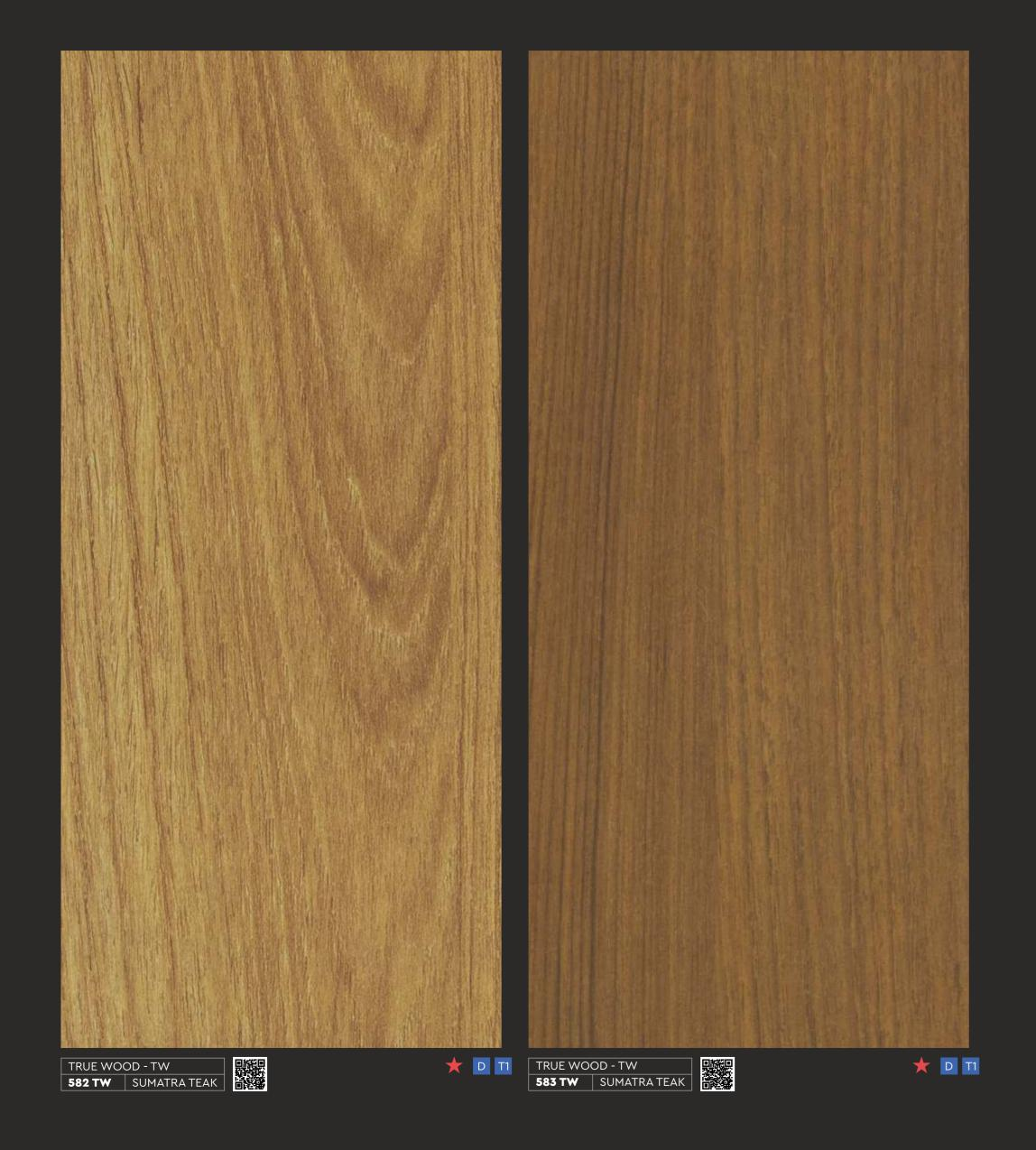


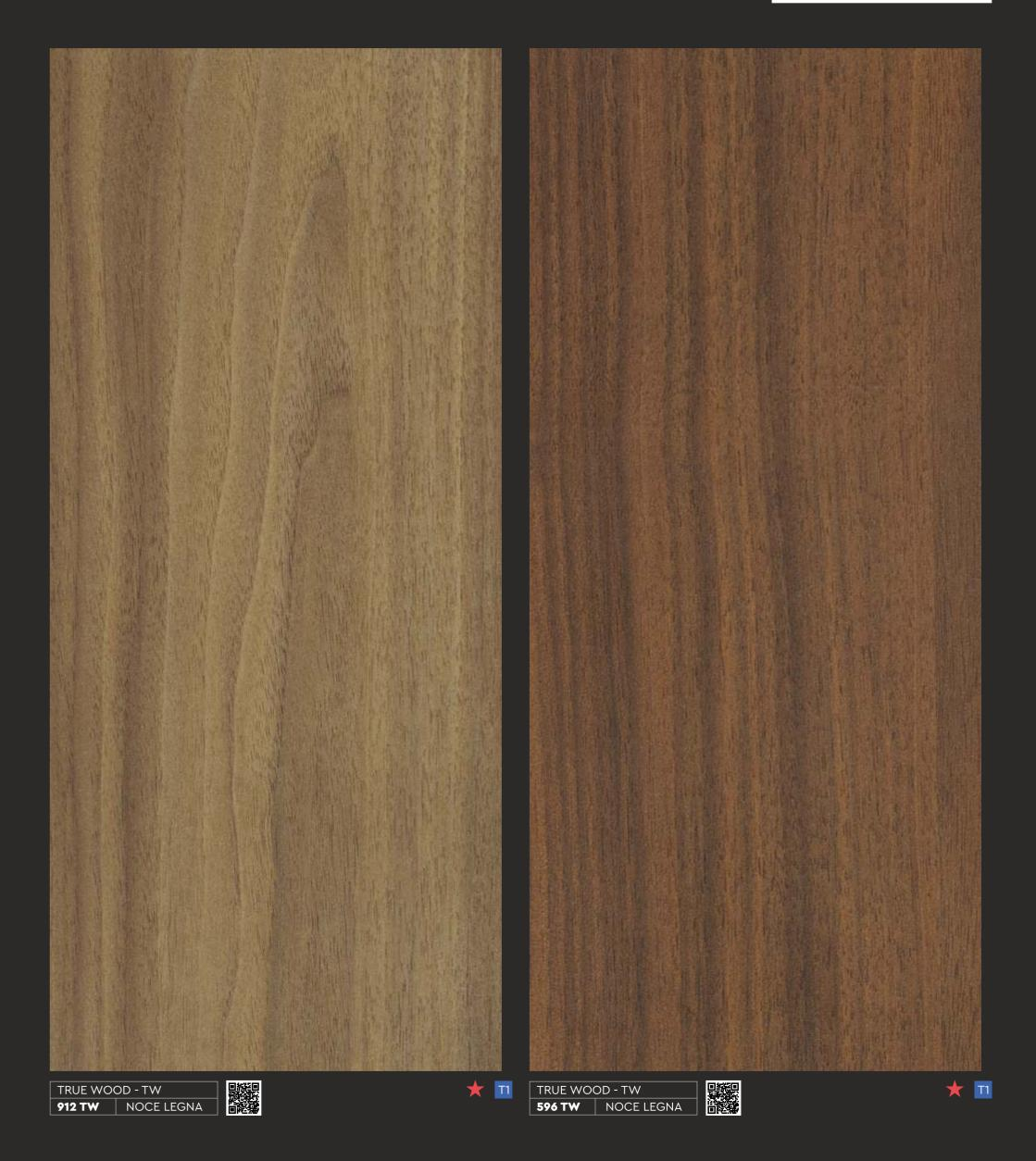














Exotic Woods

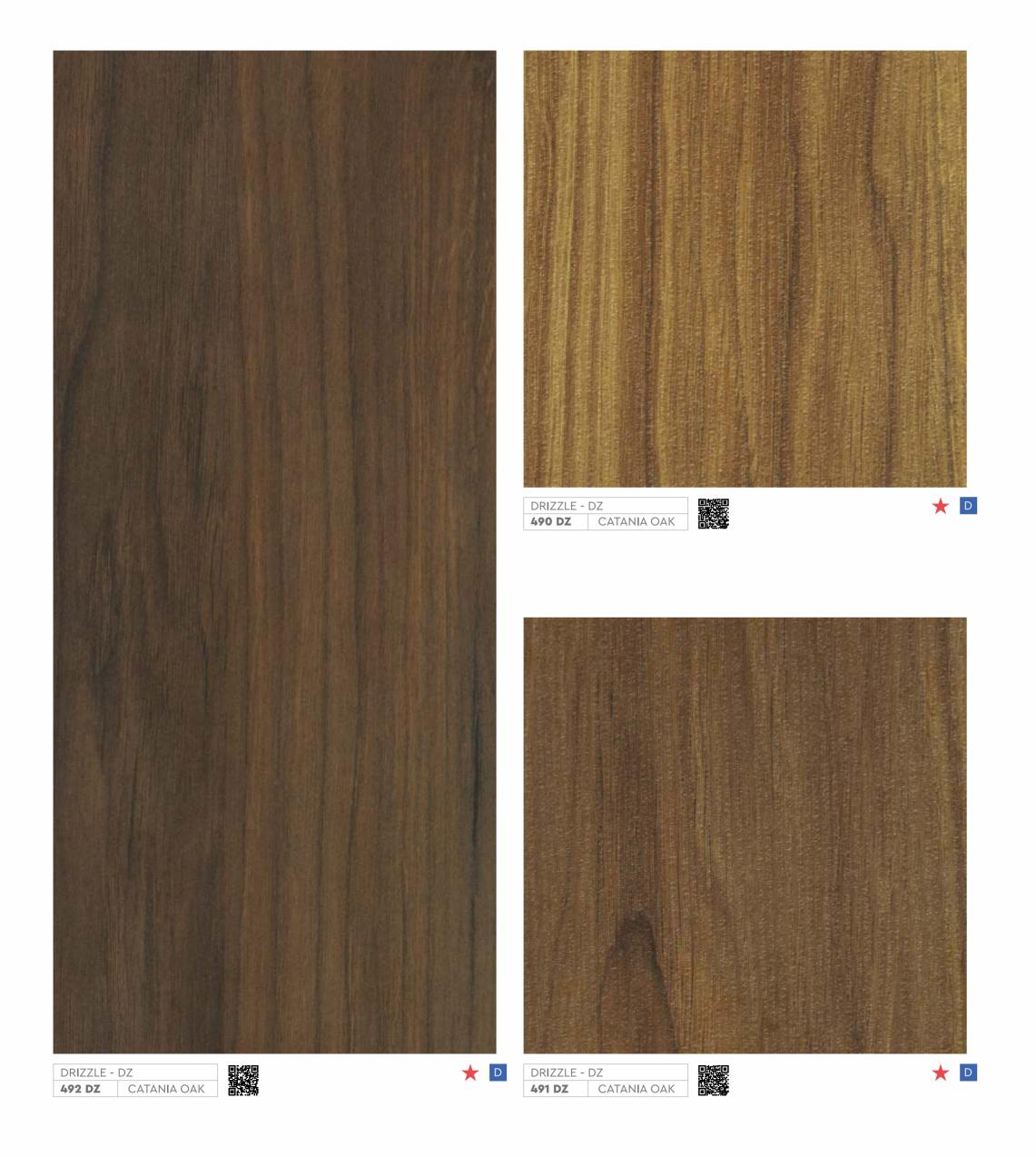


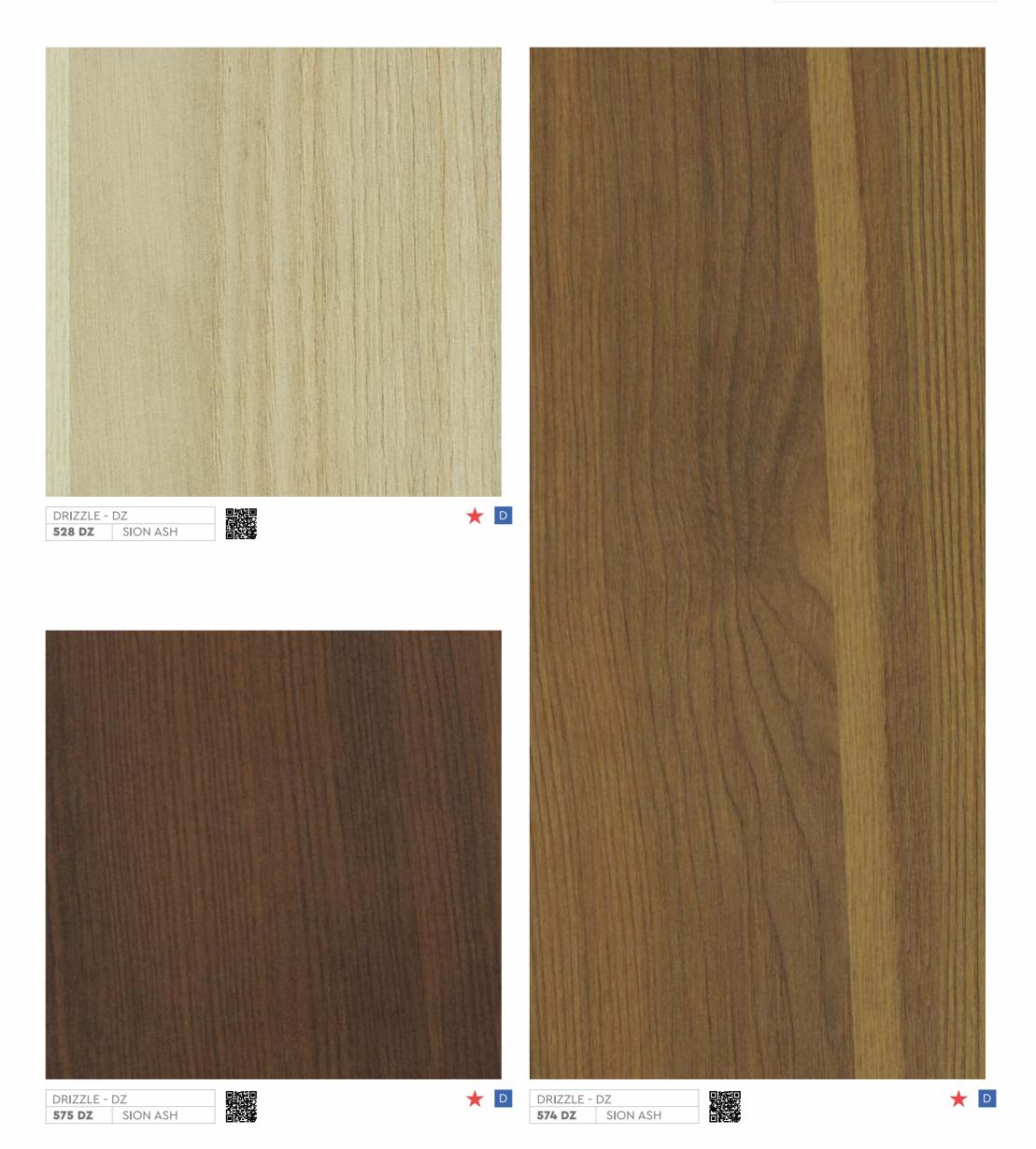




Exotic Woods








Exotic Woods















A dash of color makes everything

396 DZ | COLOMBIAN WOOD We chose nature's unbelievable gifts.





The raw and natural stone elements.



Fabric textures that feel like heaven.

DESIGNER MOODS










































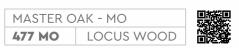
BARK CUT- BC
496 BC OSLO PINE



















MASTER OAK - MO

472 MO SHOU SUGI


MASTER OAK - MO
473 MO SHOU SUGI








52 53













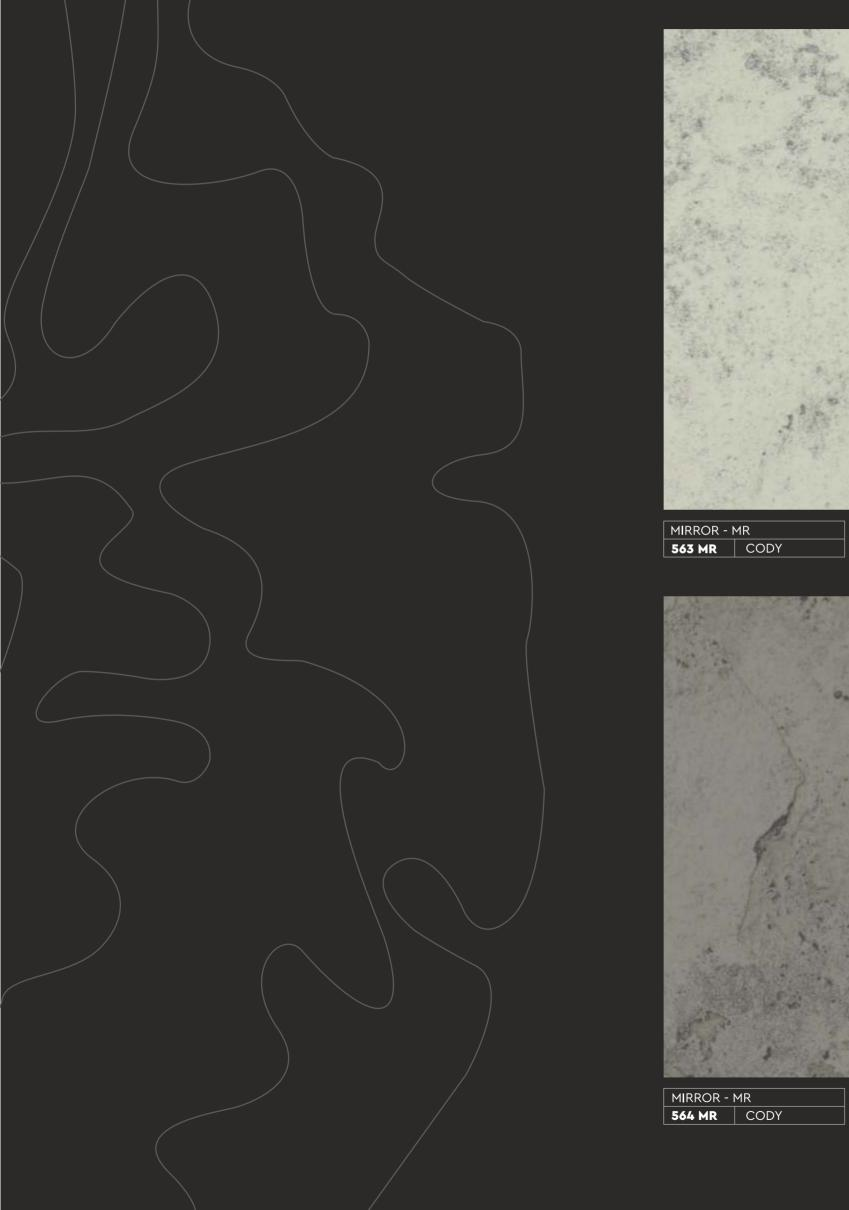




















Stones







Stones

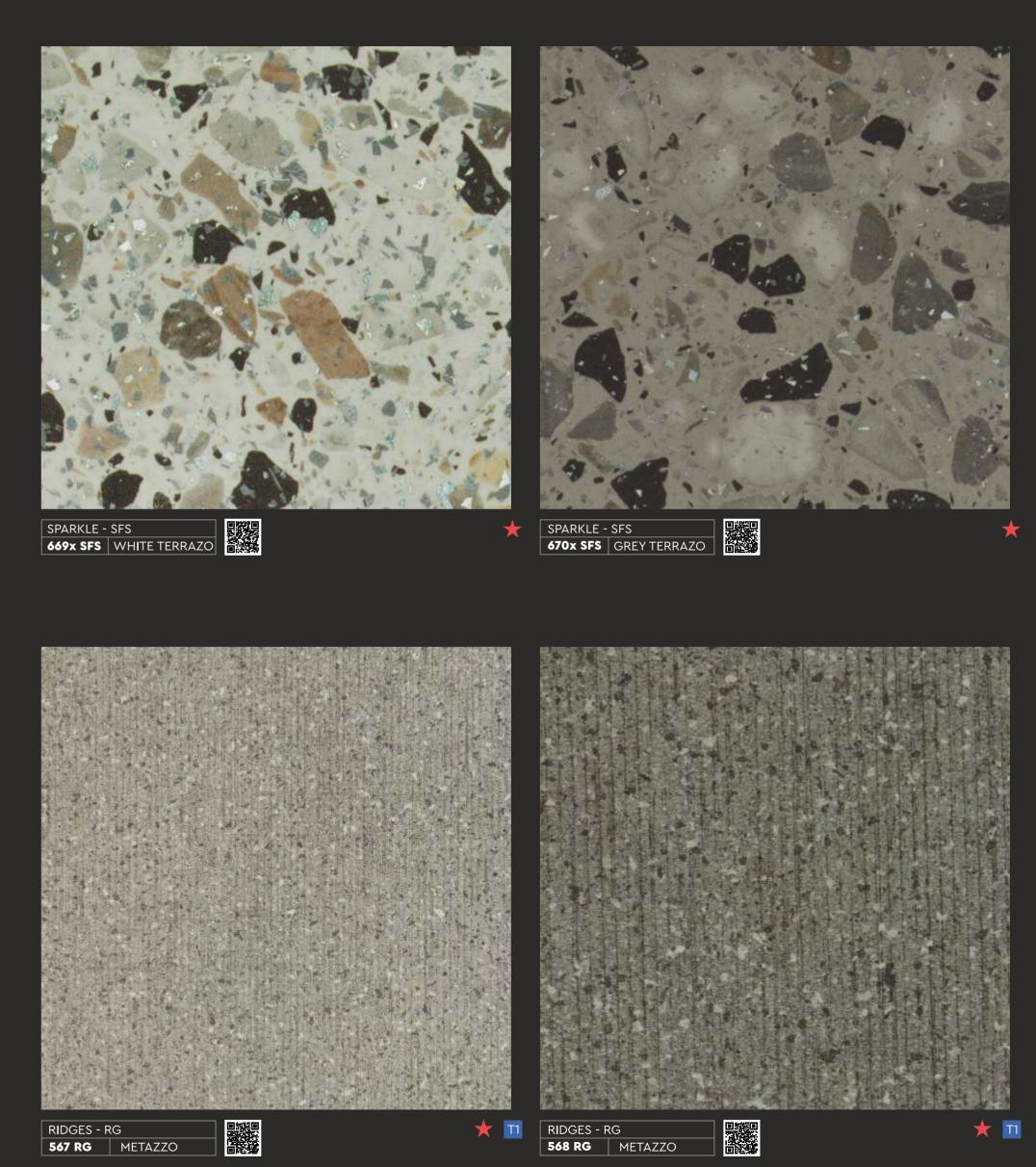
STONE - ST

671x ST GREY CASPIO




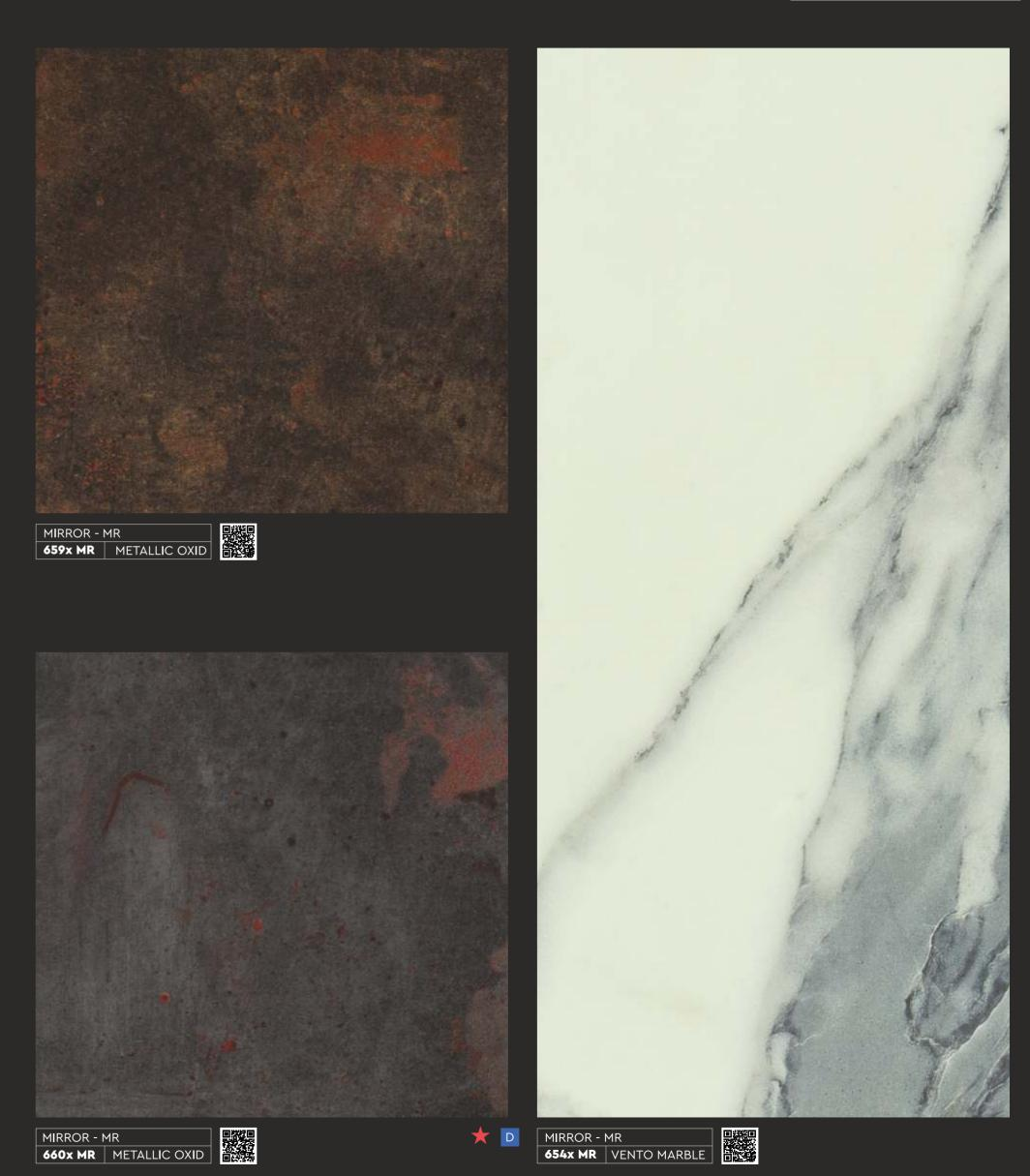




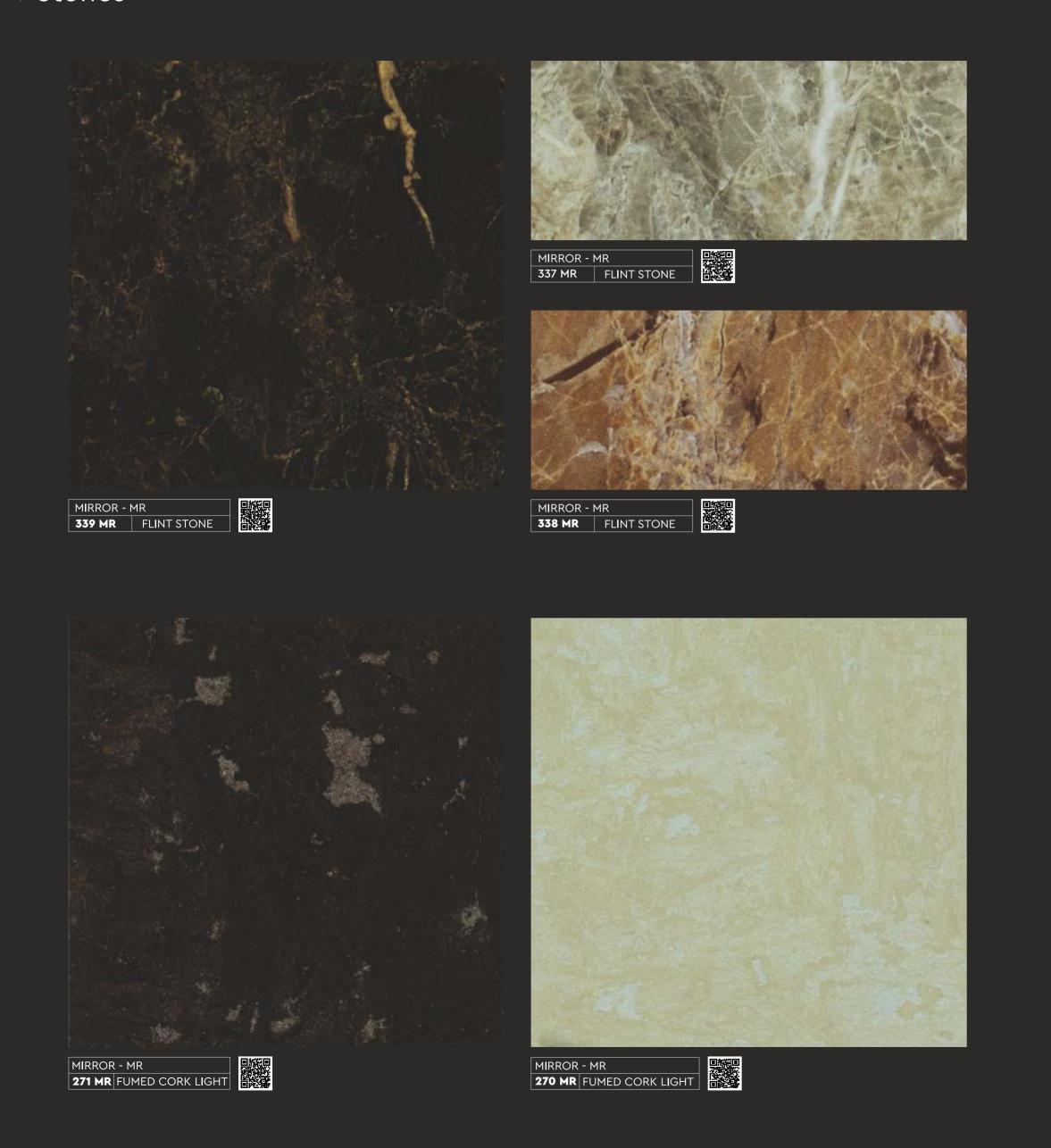


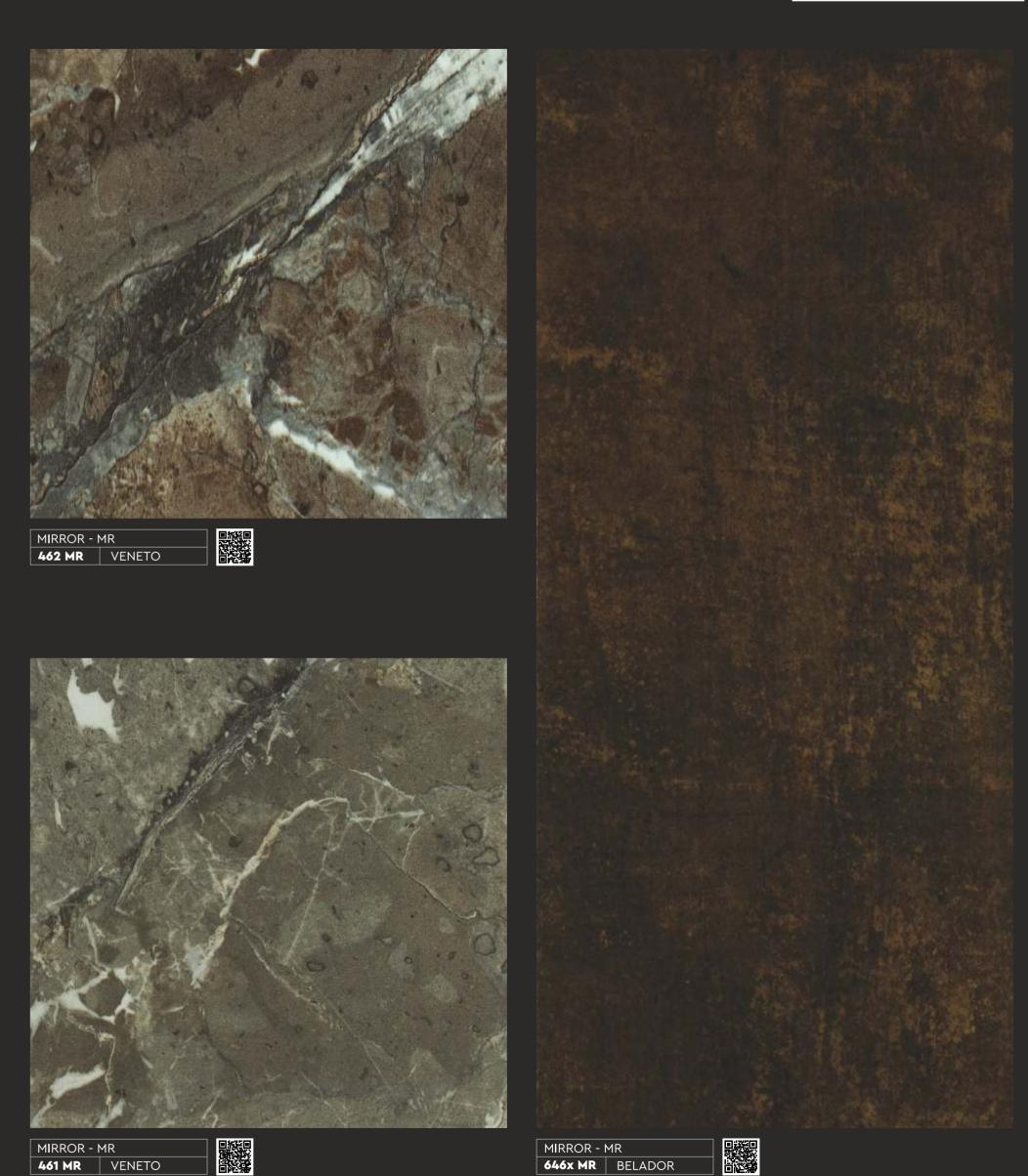






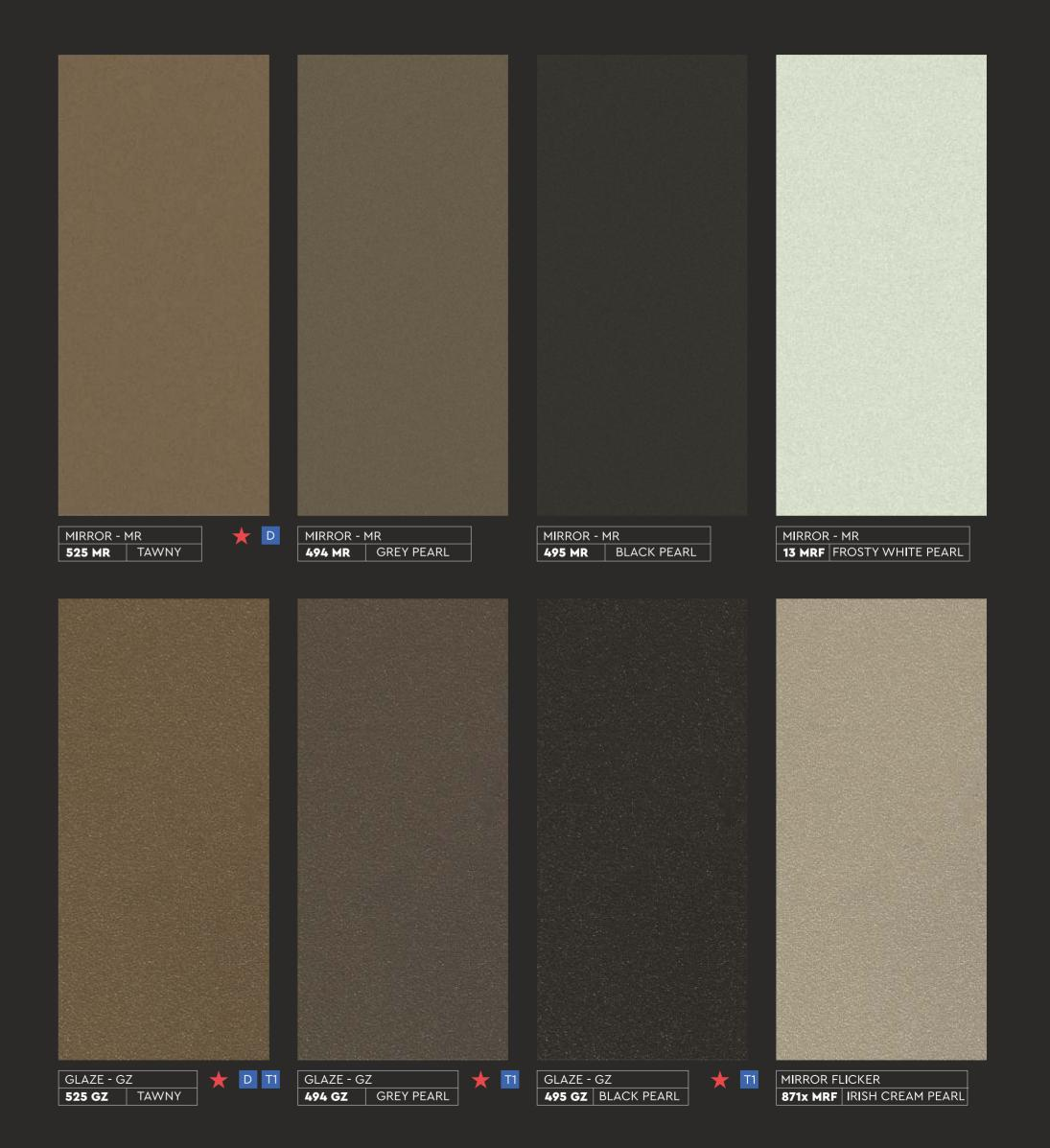












382 AO | SHARP WALNUT A melange of wooden wonders.






22 SF | BEIGE

The earthen color is ever perfect.







669x SFS | WHITE TERRAZO

Not just stone, this is terrazzo.

TEXTURED WOODS























LUMBER CUT - LC

349 LC SONTANA OAK

LUMBER CUT - LC

350 LC SONTANA OAK








LUMBER CUT - LC

426 LC CONCRETE OAK









RIPPLE - RP

499 HRP COSMOS












VINTAGE VENEER - VV
327 VV BRISA PINE

















RAW MATTE - RM
469 RM POTENT ASH













ABSOLUTE OAK - AO

107 AO BELE WOOD



ABSOLUTE OAK - AO

381 AO PURE WALNUT







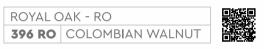


RAW MATTE - RM

486 RM | CANYON CENTURY ELM






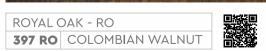




WOOD LAND - WL

645x WL COLUMBIA ASH












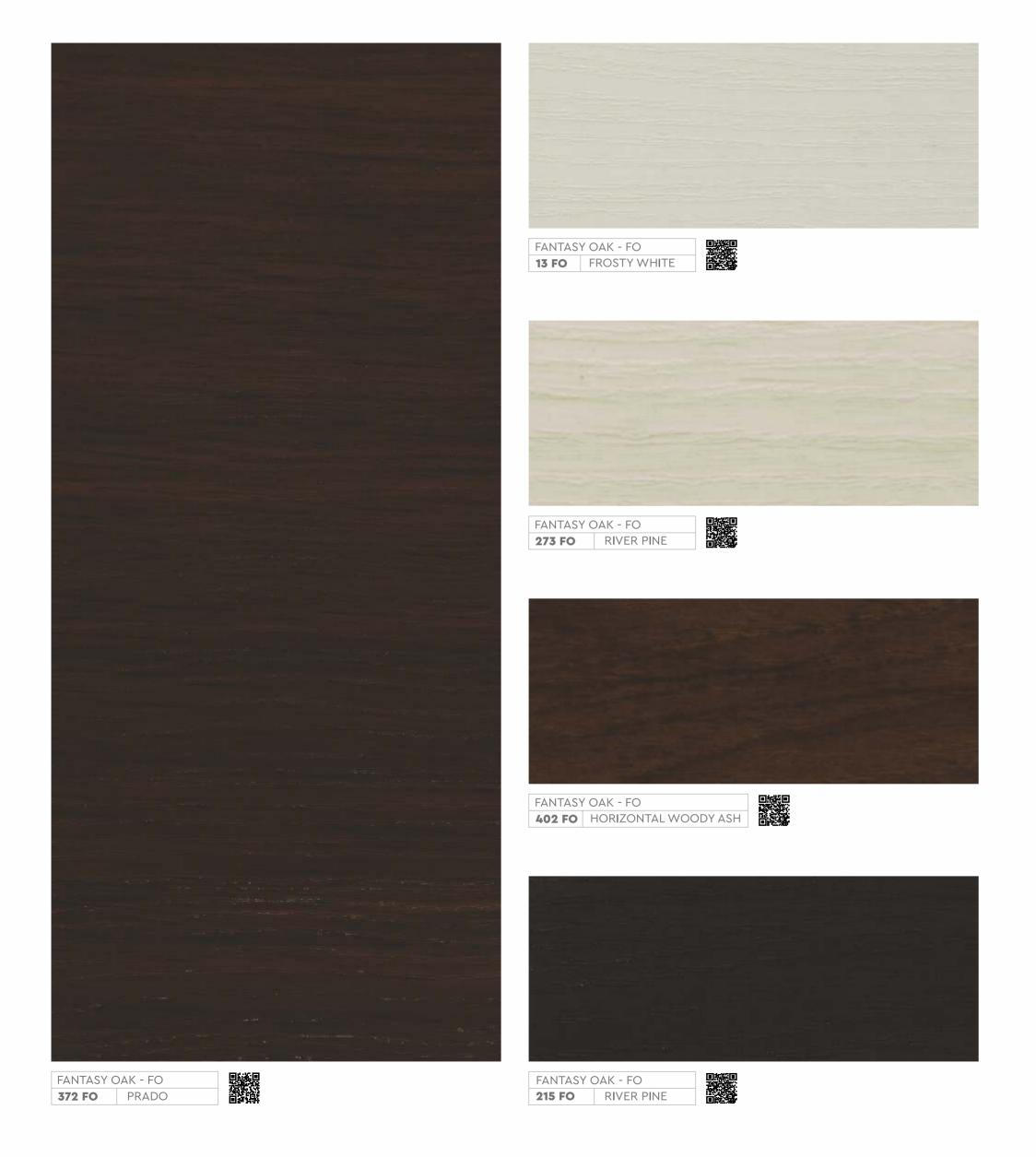
SHINE SAPELE - SS


220 SS CORK SAPELE


















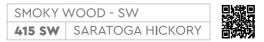


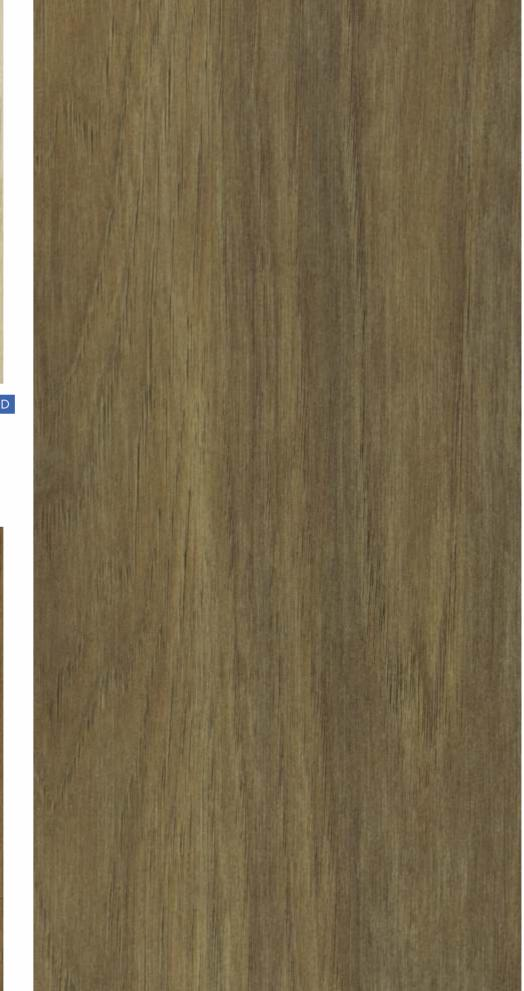


















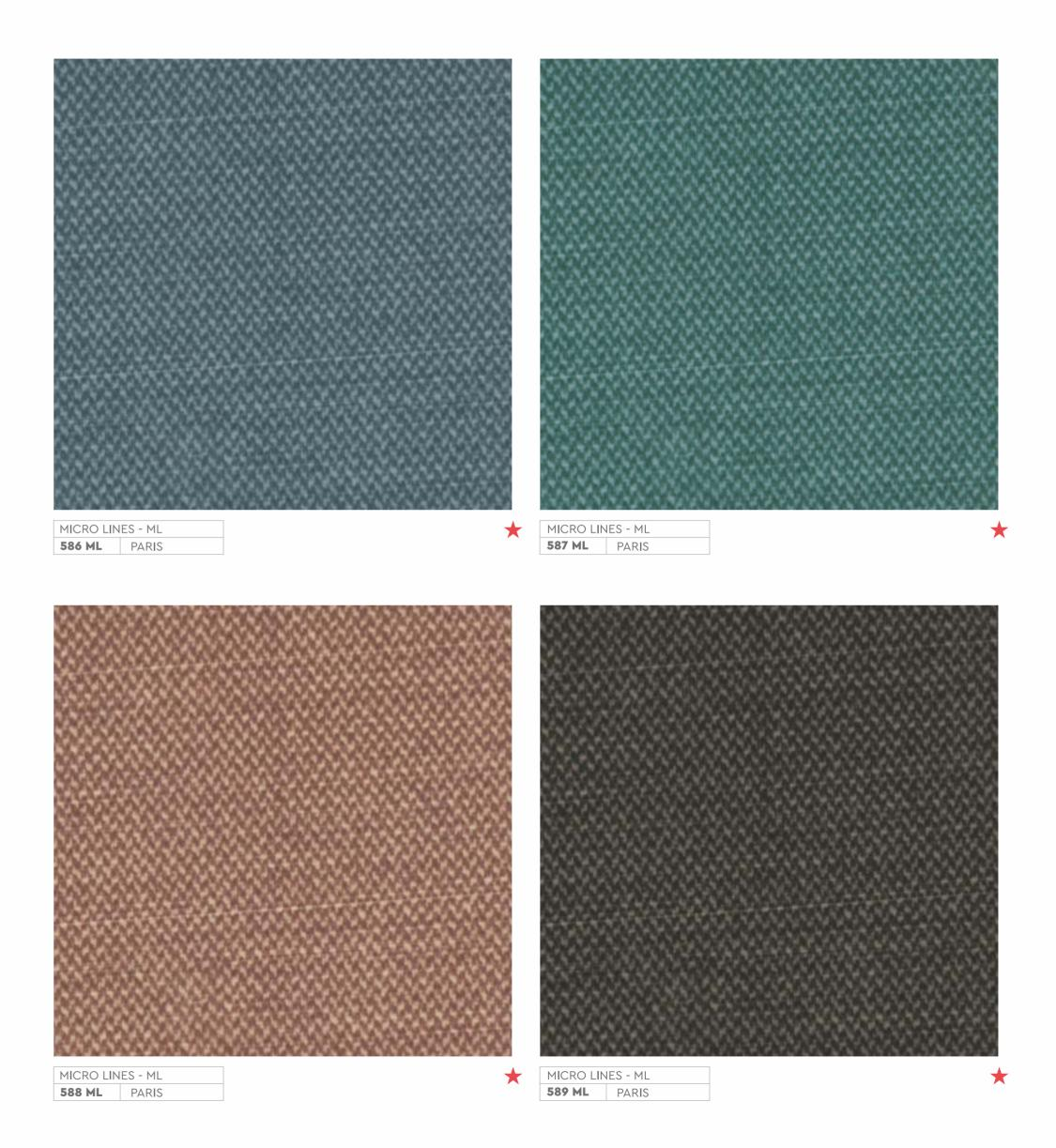


Textiles



538 MR LUCENTA






Textiles








587 ML | PARIS Add a new dimension with fabric textures.



594 VV | SANTANA OAK




672x ST | BROWN CASPIO

The best of natural stone designs.




95 SF | FLAMINGO Add a little pomp and liveliness with color.

MIRRORS






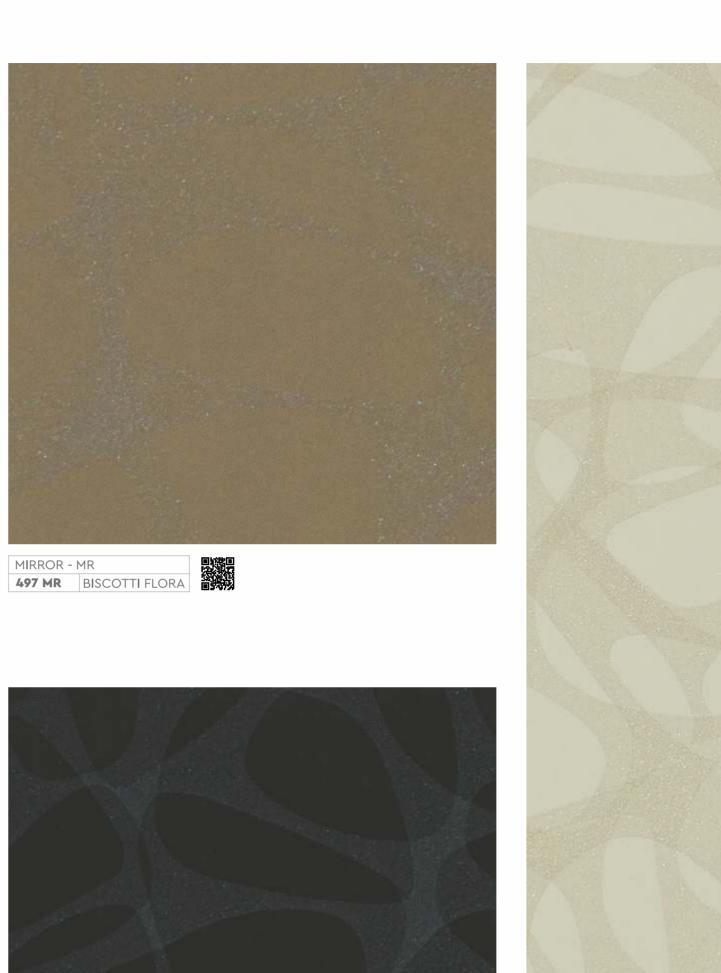















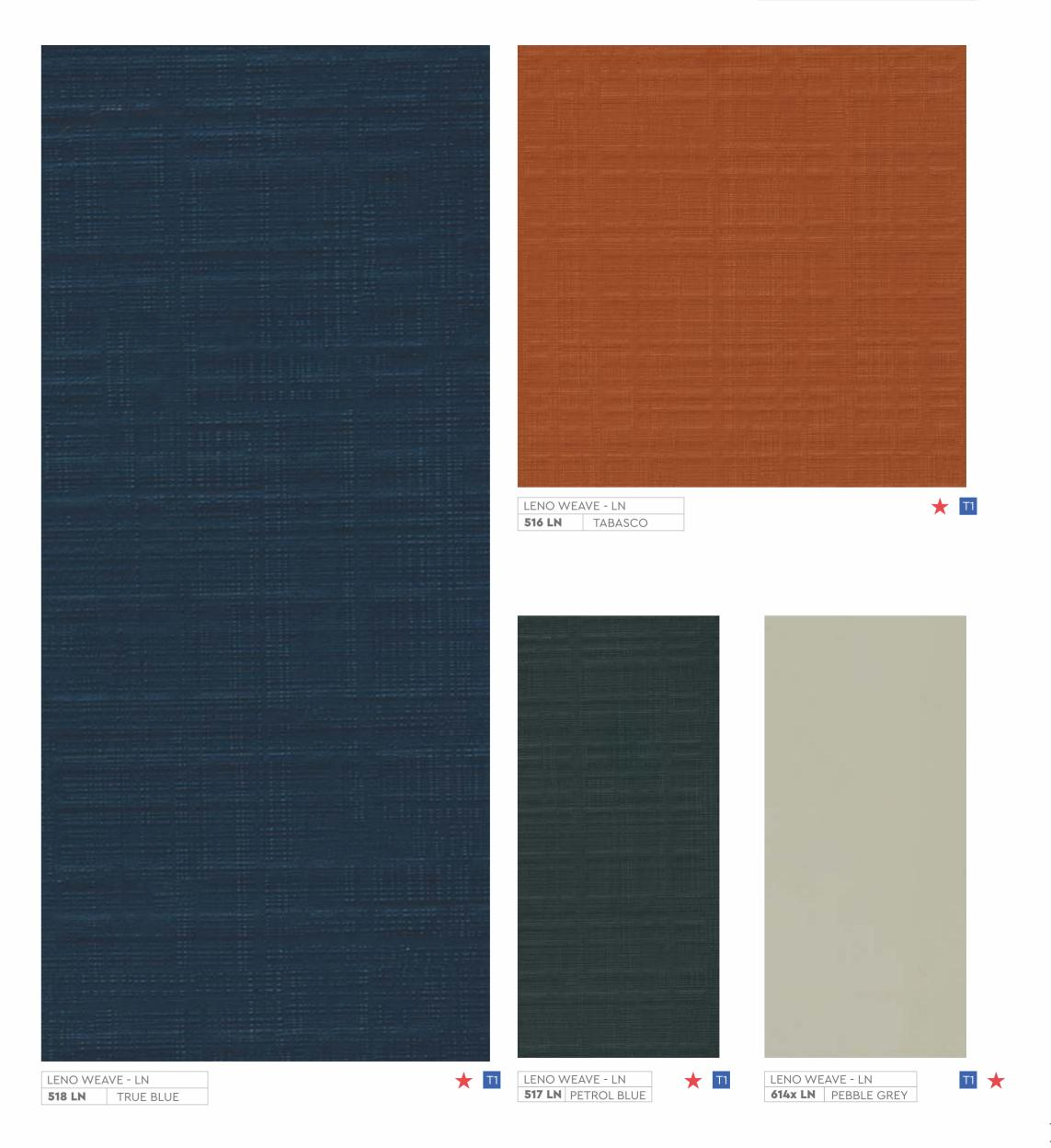




















MIRROR - MR

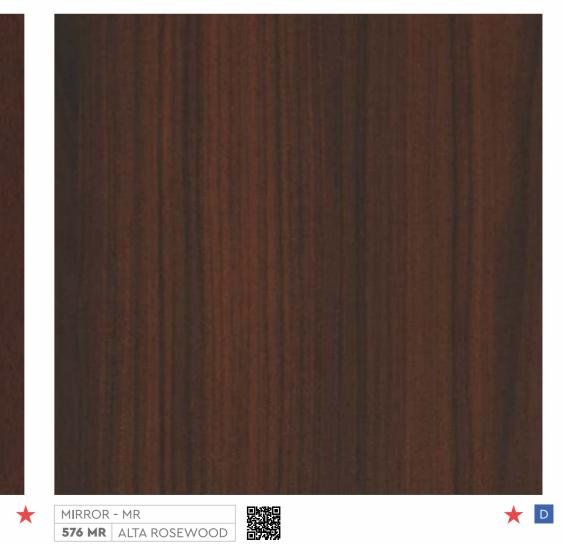
486 MR CANYON CENTURY ELM

MIRROR - MR

591 MR MAHOGANY SAPELLI







116 117






















118 119

MIRROR - MR


599 MR CRUNCH














MIRROR - MR

263 MR SAW CUT

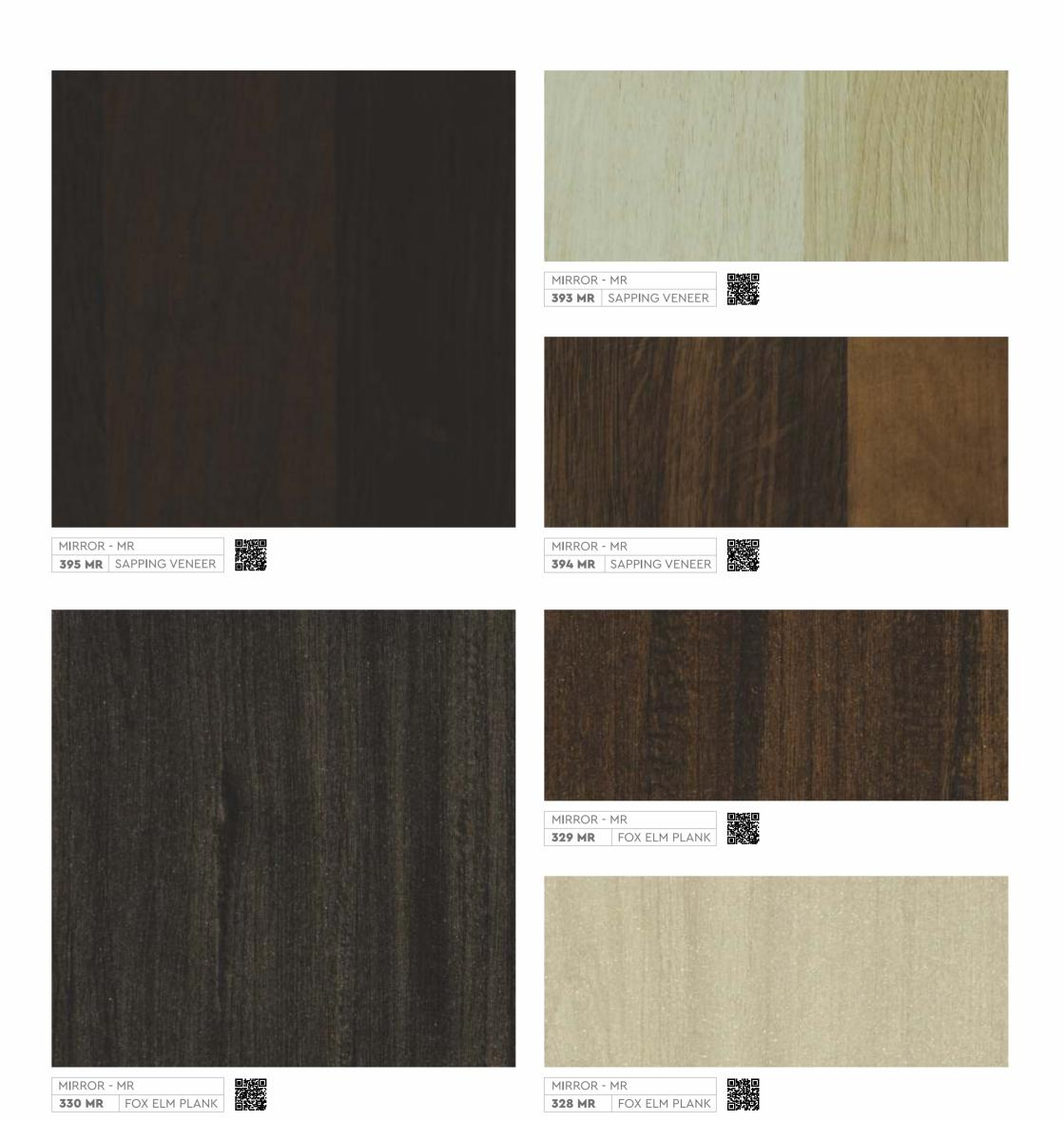







































589 ML | PARIS Classy fabrics make everything better.









514 MR | TOFFEE YELLOW

The color of auspiciousness and class.



547 SF | WILD TEAK


is now the fad.


Wooden marvelousness

563 MR | CODY

Crave marble? This is just as beautiful.

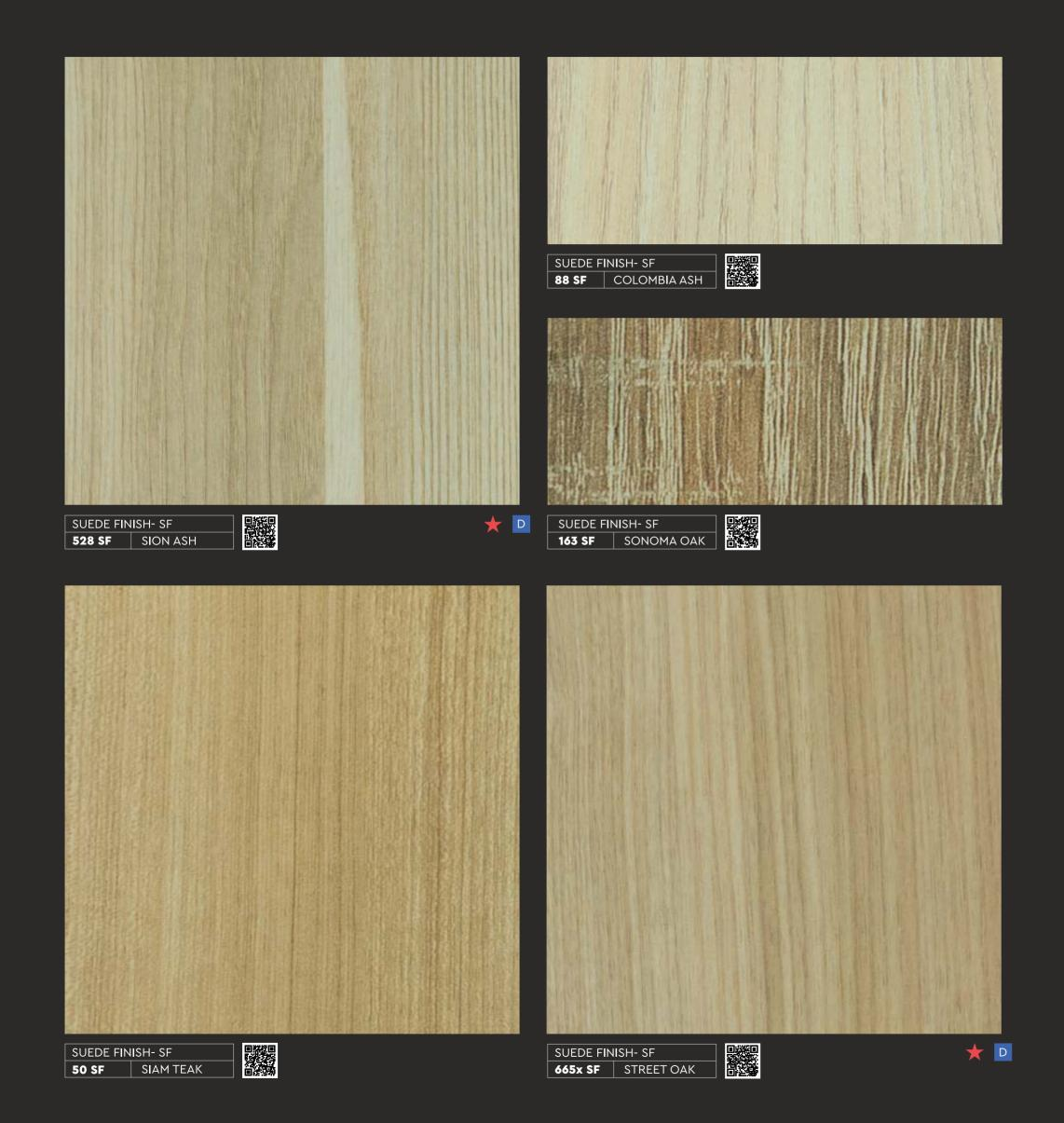







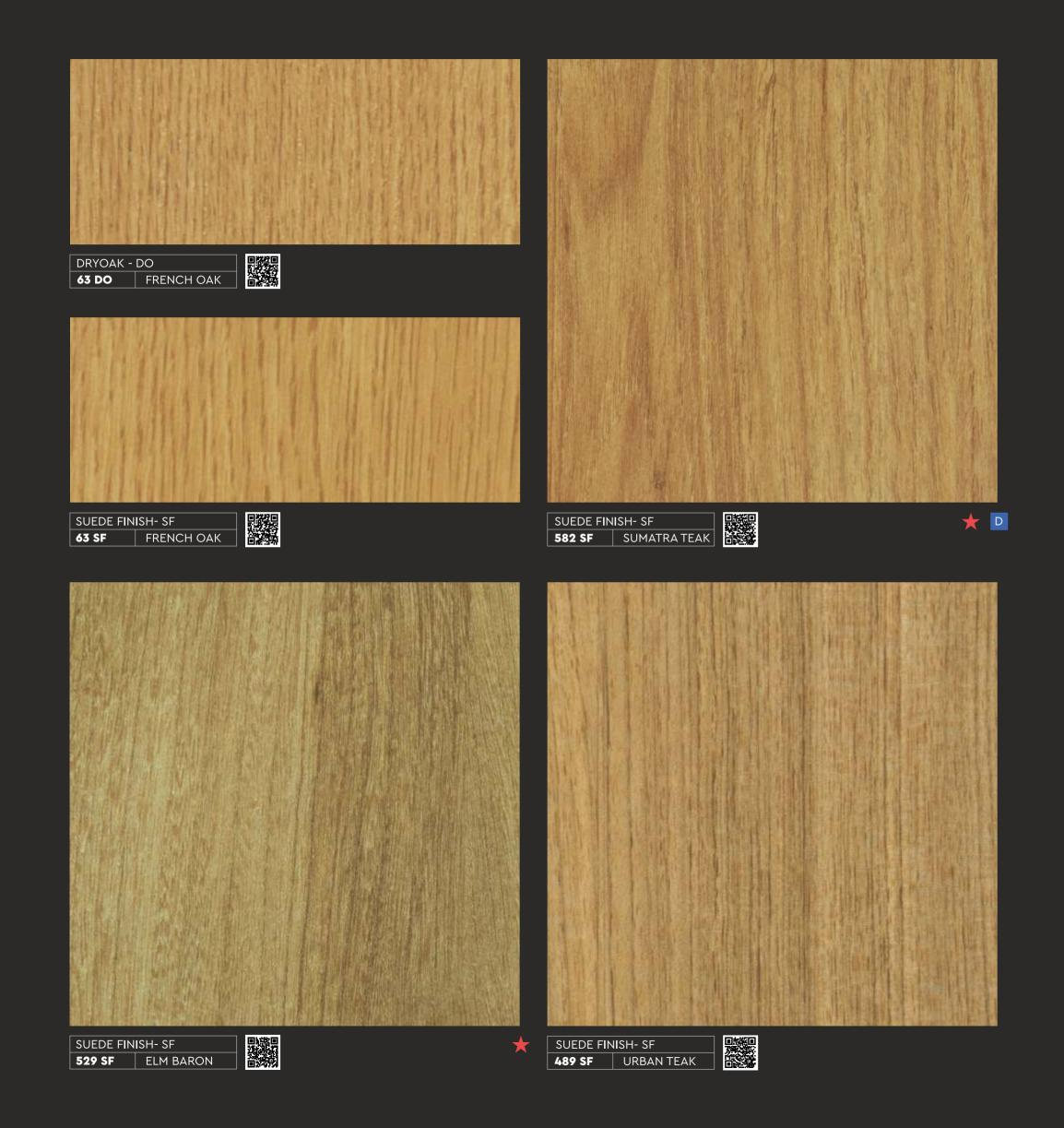


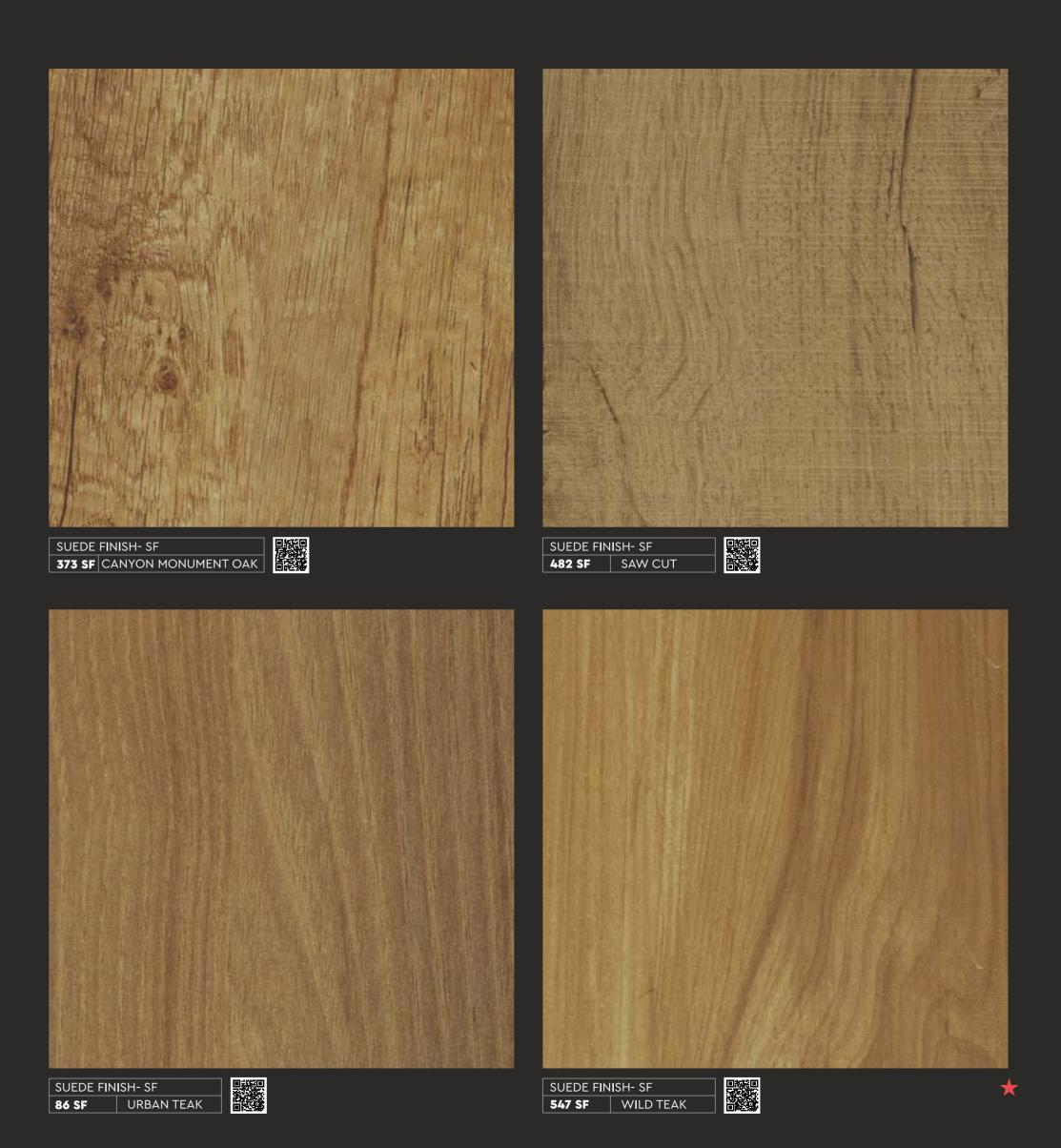




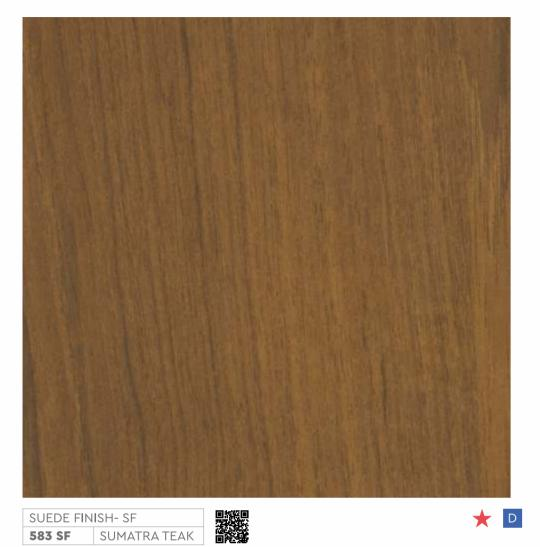










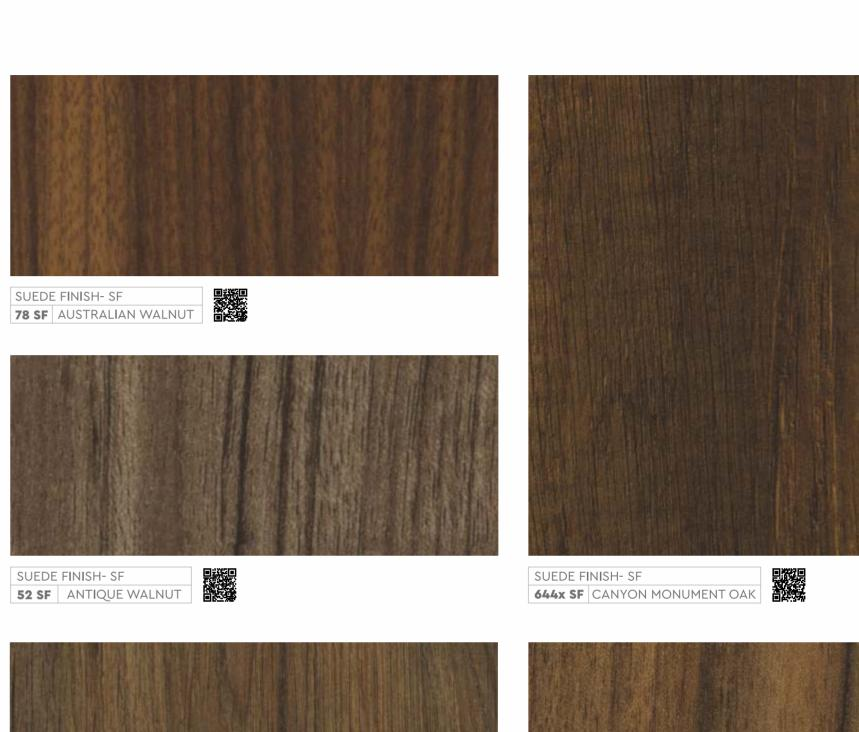


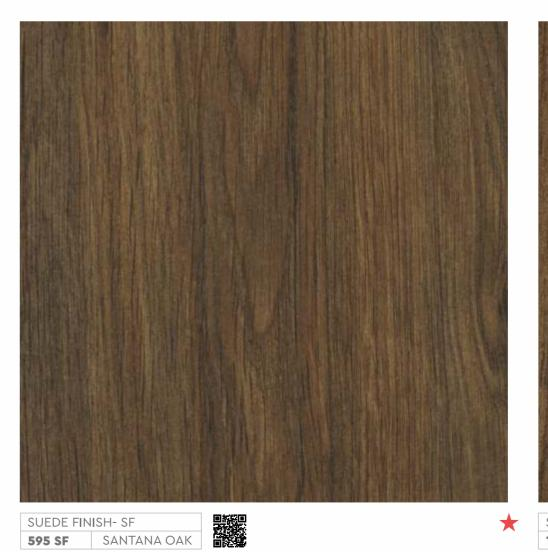


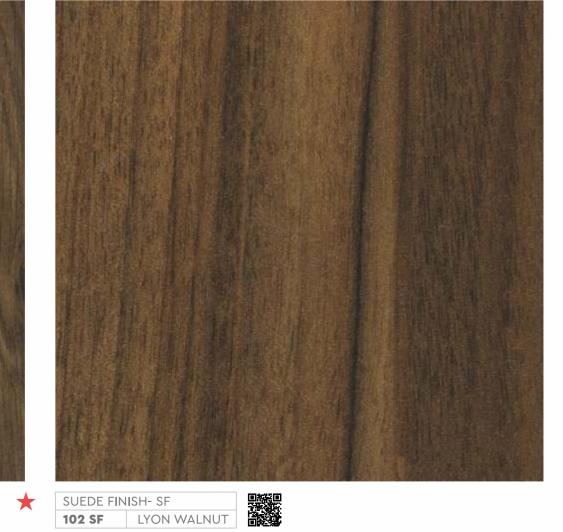













 $\frac{140}{141}$





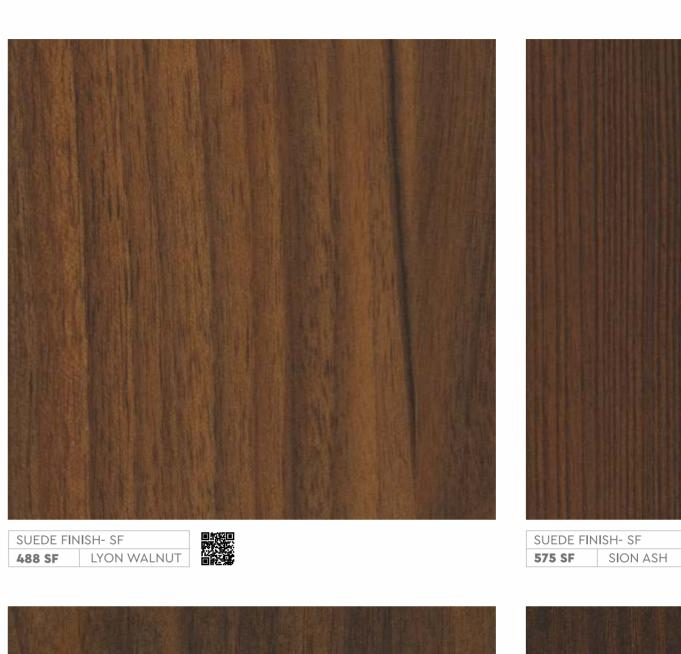


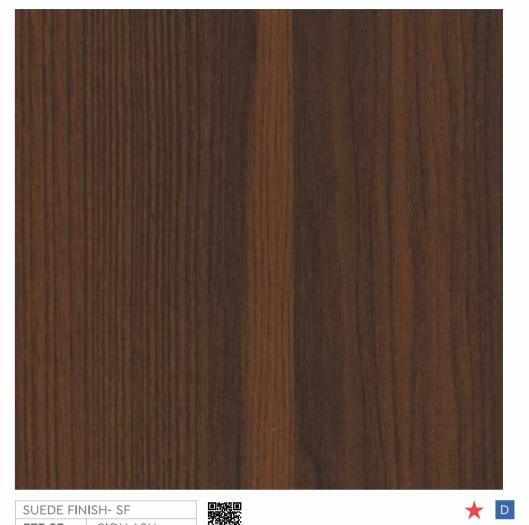


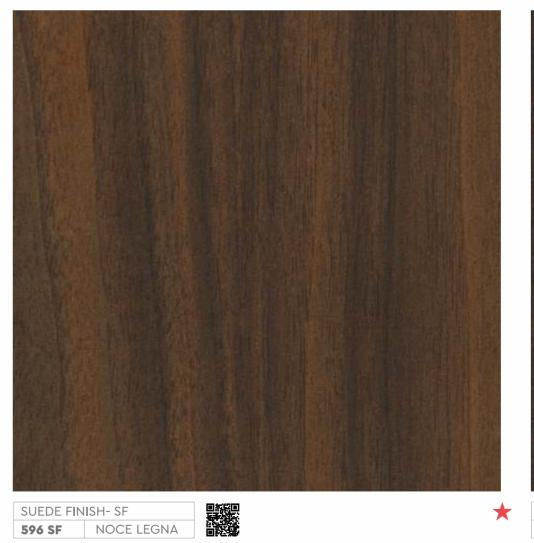
SUEDE FINISH- SF


668x SF SUMATRA TEAK





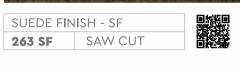




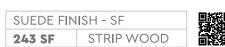
















263 CF SAW CUT





SUEDE FIN		
485 SF	DARK SISAM	

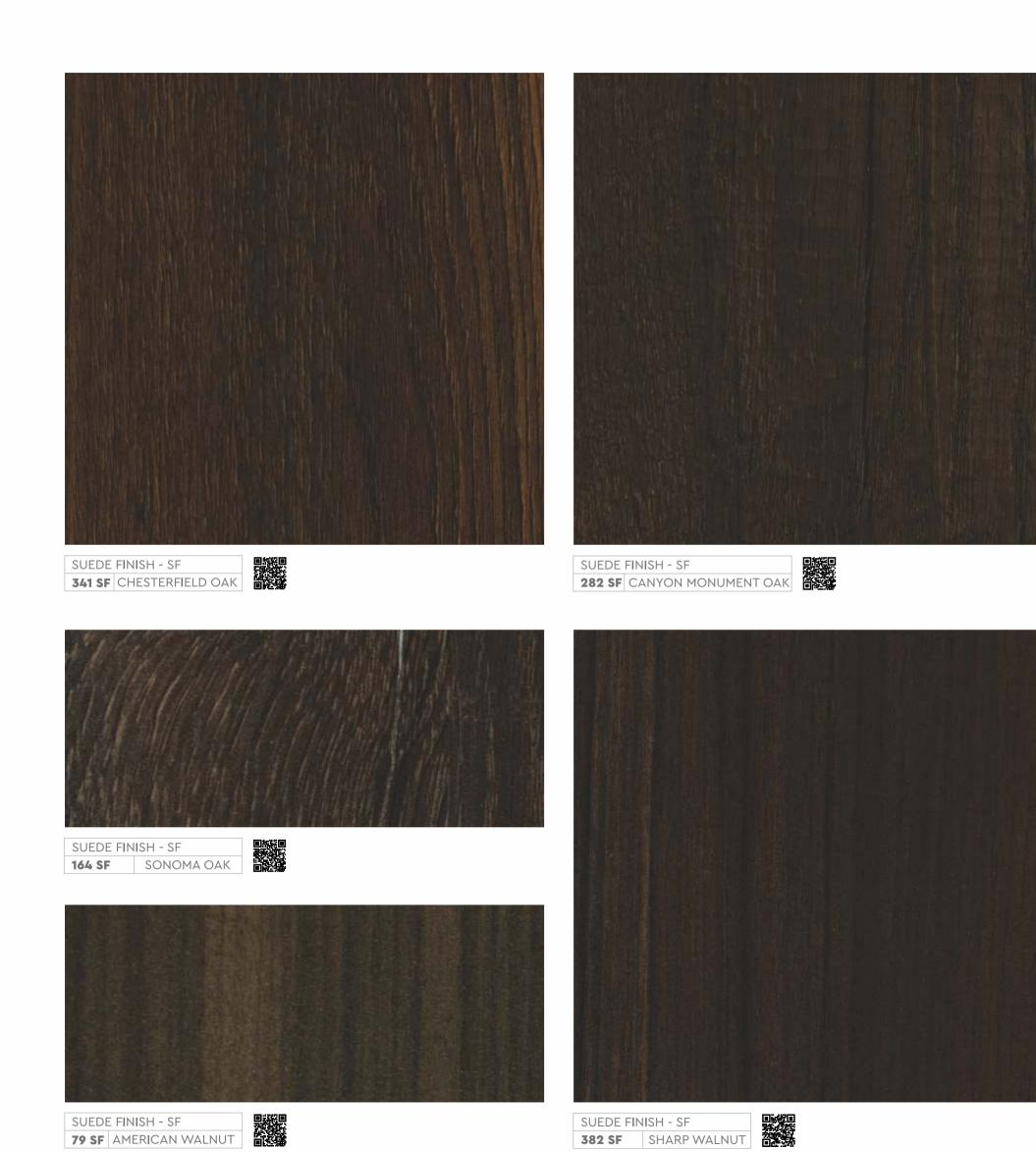


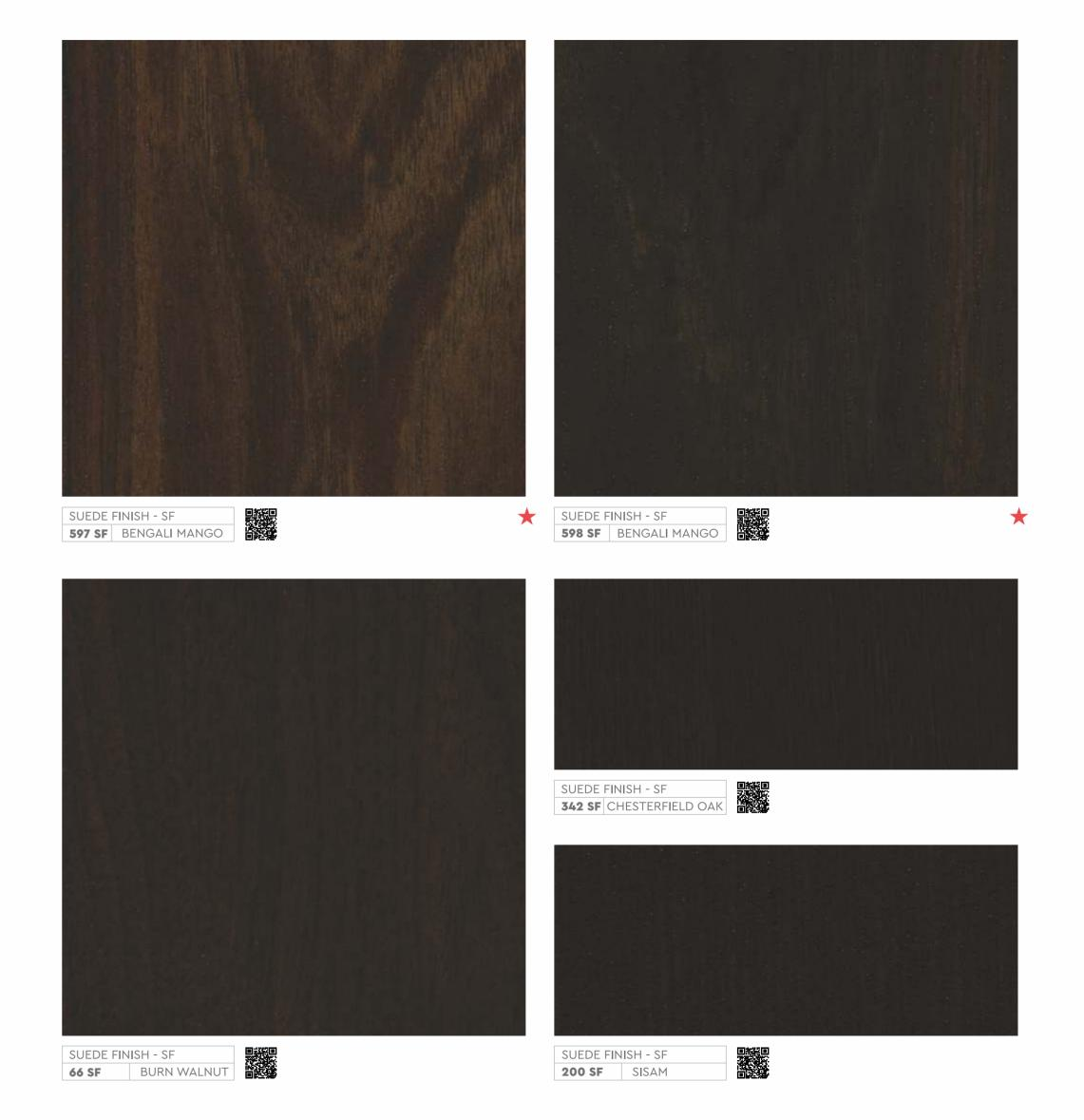
SUEDE FINISH - SF

280 SF | CORONA WALNUT

144 145







296 SF ELMO

327 SF BRISA PINE











295 SF ELMO



















SUEDE FINISH - SF

37 SF MOLDAU ACACIA

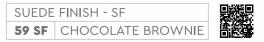






SUEDE FINISH - SF

58 SF BUTTERSCOTCH

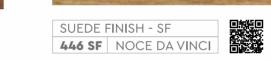



















SUEDE FINISH - SF

166 SF CUT WOOD



SUEDE FINISH - SF **691x SF** GREY LOFT







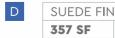

















356 SF WHITE PINE

























SUEDE FINISH - SF

389 SF PLANK WOOD

LINEAR - LR


387 LR PLANK WOOD



MIRROR - MR 135 MR GRAFFITI



FOIL
S - 001 SILVER FOIL







99 RV SLATE GREY


ROYAL VELVET - RV 11 RV BLACK







SUEDE FINISH - SF 92 SF TOMATO TITAN





MIRROR - MG/MR 10 MG/MR WHITE

CHALK - CH **392 CH** FOREST GREEN

INDEX

Design Finish Finish Name Design Finish Page D T1 Finish Name TANNED I FATHER BLACK BEAUTY MG/MR WHITE TANNED LEATHER 468 468 469 POTENT ASH POTENT ASH BLACK BLACK POTENT ASH STEEL GREY FUMED CORK LIGHT CHERRY JOE FUMED CORK LIGHT 471 472 472 FROSTY WHITE CHERRY JOE FROSTY WHITE PEARL ICED ASH SHOU SUGI RIVER PINE SHOU SUGI 473 473 FROSTY WHITE METALLIC WHITE SHOU SUGI 474 474 475 475 476 FROSTY WHITE CORONA WALNUT OXYDISED MAPLE MR OXYDISED MAPLE CORONA WALNUT FROSTY WHITE SW ALLEPY BIRCH CANYON MONUMENT OAK 86 POPPY GREEN CANYON MONUMENT OAK 12 ALLEPY BIRCH BANANA YELLOW CANYON MONUMENT OAK 146 RIO ROSE 476 477 477 BANANA YELLOW FLORA RIO ROSE **BRITISH BLUE** TERMOTRATTATO MO LOCUS WOOD HRP LOCUS WOOD GM TIVOLI MR TIVOLI **BRITISH BLUE** 478 478 479 479 480 480 481 **GREY FLORA** TIVOLI TOPPAN LAUREL TIVOLI TOPPAN LAUREL CUSCINO 100 TOPPAN LAUREL CUSCINO BEIGE TELA SUP CUSCINO 482 COFFE TELA SUP SAWCUT 482 483 484 COFFEE BRISA PINE SAW CUT BRISA PINE COFFEE NOVOCENTO PINE 485 486 486 487 487 FOX ELM PLANK ELECTRIC BLUE FOX ELM PLANK CANYON CENTURY ELM ALMOND PINK FOX ELM PLANK CANYON CENTURY ELM SCANDIC MAPLE CANYON CENTURY ELM MULBERRY ASTRAL SAPHIRE BLUE SCANDIC MAPLE CANYON CENTURY ELM BAVARIAN BEECH URBAN TEAK 490 491 492 494 494 SAPELE FLINT STONE CATANIA OAK CATANIA OAK SAPELI CHESTERFIELD OAK MANGFALL BEECH CATANIA OAK CHESTERFIELD OAK GREY PEARL 495 495 496 496 497 CHOCO DOUGLAS PINE LACKROT BLACK PEARL MOLDAU ACACIA SPOT PINK BLACK PEARL CREAM BAVARIAN BEECH | 152 MRCC WINE OSLO PINE VANCOUVER MAPLE WINE OSLO PINE BISCOTTI FLORA 498 499 499 500 SIAM TEAK FANTA MR GREY FLORA ANTIQUE WALNUT FANTA COSMOS SONTANA OAK GOLD WENGE HRP COSMOS SONTANA OAK MO CHATHAM OAK FRENCH OAK FRENCH PINE 506 506 507 508 509 510 511 512 513 514 515 516 517 518 519 520 521 522 522 COLD WHITE FRENCH OAK PRADO COLD WHITE PRADO BURN WALNU LIGHT GREY PRADO BURN WALNU AUSTRALIAN WALNUT CANYON MONUMENT OAK 86 AMERICAN WALNUT CANYON MONUMENT OAK 12 POPPY PINK HIGHLAND PINE CANYON MONUMENT OAK 139 TYRKIS COUNTRY BEIGE SEASIDE TURQUOISE URBAN TEAK COPPER WALNU SWISS BEIGE TOFFEE YELLOW CANYON CENTURY ELM PURE WALNUT CHOCOLATE COPPER WALNU PURE WALNUT TABASCO PETROL BLUE COLUMBIA ASH SHARP WALNU SHARP WALNUT COLOMBIA ASH TRUE BLUE 389 390 392 393 394 395 396 396 397 397 PLANK WOOD ELEGANT BLUE **GOLDEN YELLOW** PLANK WOOD DEEP TURQUOISE FLAMINGO FOREST GREEN FLAMINGO SAPPING VENEER FROST SAPPING VENEER SILVER SAPPING VENEER 523 523 524 524 525 525 528 528 529 537 COLOMBIAN WOOD IRON ORE LYON WALNU COLOMBIAN WALNU IRON ORE COLOMBIAN WOOD BELE WOOD COLOMBIAN WALNUT 402 414 415 416 417 HUNTER WOOD WOODY ASH TAWNY SARATOGA HICKORY SION ASH 136 D SARATOGA HICKORY LINEN SION ASH SARATOGA HICKORY ELM BARON GRAFFIT ICE CREAM WOOD LUCENTA MAPLE GEMEL 418 537 LUCENTA 538 538 539 539 418 420 420 SONOMA OAK ICONIC TEAK LUCENTA 100 SONOMA OAK ICONIC WALNUT LUCENTA CUT WOOD ICONIC WALNUT COSMOS 425 CUT WOOD BRICK OAK COSMOS 540 541 541 542 103 103 103 103 166 167 168 168 173 200 200 215 215 220 220 243 446 447 448 451 452 453 454 455 466 461 462 466 466 IVORY TWIST KHADIM TWIS CUT WOOD NOCE DA VINCI KHADIM TWIST CUT WOOD NOCE DA VINCI GREY TWIST CUT WOOD BROWNIE 542 543 544 545 546 547 COPPER WALNUT SKYLARK BLUE GOLDEN OAK 149 SISAM RUBY RED BALINESS OAK 149 RIVER PINE PALE YELLOW COUNTRY OAK RIVER PINE COUNTRY OAK LIME MR MR HRP VENETO WILD TEAK CORK SAPELE 561 562 563 CORK SAPELI VENETO FUSION MAPLE STRIP WOOD HASTINGS SANDALS SCANDIC MAPLE ICE BEAUTY LIGHT HASTINGS SANDALS MR CODY

The \bigstar symbol indicates new designs.

Design No.	Finish	Finish Name	Page	D	T1
No. 563	ŞŢ	CODY	65	D	T1
564	MR	CODY	62	D	
564 567	ŞT RG	CODY METAZZO	65.	D.	T1 T1
568	RG RG	METAZZO	67		T1
569	MR	CEMENT	64	D	T1
569 570	ĻŞ MR	CEMENT CEMENT	64	D.	.T1
570	LS	CEMENT	64	D	T1
571 571	MR LS	CEMENT CEMENT	64	D D	T1
574	HNG	SION ASH	33	D.	T1
574	DZ	SION ASH	35	D	;
574 575	SF HNG	SION ASH SION ASH	33	D D	T1
575	DZ	SION ASH	35	D	
575	SF	SION ASH ALTA ROSEWOOD	143	D.D.	T1
576 576	TW MR	ALTA ROSEWOOD	.28 117	 D	. T1
576	ŞF	ALTA ROSEWOOD	153	D	
577 577	SW MR	ALLEPY BIRCH ALLEPY BIRCH	119		[
578	BC	EXPLORER	49	D	
579	BC	EXPLORER PLANK SEAR	.49	D D	
580 581	HML	PLANK SEAR	47	D.	
582	TW	SUMATRA TEAK	30	D	T1
582 583	SF TW	SUMATRA TEAK SUMATRA TEAK	138	D.D.	T1
583	SF	SUMATRA TEAK	140	D.	
584	ME	CANOVAS	102		;
585 586	ME ML	TEJIDOS PARIS	102		
587	ML	PARIS	101		
588	ML	PARIS	101		;
589 590	ML SF	PARIS INTAL BEECH	101		
591	MR	MAHOGANY SAPELLI	117		
591	SF	MAHOGANY SAPELLI KOBE ELM	153		T1
592 593	TW TW	KOBE ELM	29		T1 T1
594	VV	SANTANA OAK	87		
594 595	SF VV	SANTANA OAK SANTANA OAK	137		
595	SF	SANTANA OAK	141		
596	TW	NOCE LEGNA	31		T1
596 597	SF DZ	NOCE LEGNA BENGALI MANGO	143		}
597	SF	BENGALI MANGO	147		
598	DZ	BENGALI MANGO	36		
598 599	SF MR	BENGALI MANGO CRUNCH	147	D	
600	MR	CRUNCH	120	D	
602x	MR SF	SILVER GREY SILVER GREY	126		
602x 603x	MR	CHARCOAL	126		
603x	SF	CHARCOAL	154		
604x 604x	MR SF	ANTHRACITE GREY ANTHRACITE GREY	126		
605x	MR	WINE RED	127		
606x	MR SF	FIR GREEN CREAM BEIGE	127		
608x 609x	MR	STEEL BLUE	127		
611x	MR	CREAM	126		
611x 612x	SF	POLAR WHITE GRIS FONCE	154		
614x	LN	PEBBLE GREY	115		T1
614x	SF	PEBBLE GREY	154		
615x 615x	MR SF	METAL GREY METAL GREY	126]
618x	MR	ABSOLUTE WHITE	126		
619x	MR	CLASSIC GREY	126		;
620x 621x	MR SF	EVEREST WHITE GREY	126		
623x	MR	MEDIUM GREY	126		:
628x 640x	SF	BURGANDY CANYON VINTAGE PINE	155		
642x	SF	CANYON MONUMENT OAK	137		
644x	SF	CANYON MONUMENT OAK	141		;
645x 645x	WL SF	COLUMBIA ASH COLUMBIA ASH	137		
646x	MR	BELADOR	71		
653x	MR	SERAVAZZA	68	D	;
654x 656x	MR BC	VENTO MARBLE MONTPELIER	69 50		
657x	MR	KUBIKUS	114		
659x 660x	MR MR	METALLIC OXID METALLIC OXID	69	D	
664x	SF	FABSTONE	68	U.	
665x	SF	STREET OAK	136	D	;
668x 669x	SFS	SUMATRA TEAK WHITE TERRAZO	142		
670x	SFS	GREY TERRAZO	67		
671x	ST	GREY CASPIO	66	D	T1
672x 684x	ST	BROWN CASPIO STROMBOLI	66	D D	. T1.
691x	SF	GREY LOFT	150	D	
701 702	AF	WHITE	18		
705	AF AF	BLACK ANTHRACITE	18		
912	TW	NOCE LEGNA	31		T1
912 C - 001	ŞF	NOCE LEGNA COPPER FOIL	137		
S - 001		SILVER FOIL	156		

TECHNICAL SPECIFICATIONS



PROPERTIES	SPECIFIED VALUES AS PER IS:20146-1995, TYPE S, HGS	ROYAL CROWN CONFORMS	SPECIFIED VALUES AS PER IS:20146-1995, TYPE S, HGS	ROYAL CROWN CONFORMS
Resistance to surface wear	350 (Revolutions)	✓	350 (Revolutions)	✓
Resistance to immersion in boiling water - Mass increase (%) - Thickness increase (%) - Appearance	10.0 (Maximum) 11.8 (Maximum) Not worse than 4	✓	10.0 (Maximum) 11.8 (Maximum) Not worse than 4	✓
Resistance to dry heat (180°C)	Not worse than 4	✓	Not worse than 4	✓
Dimensional stability at deviated temperature - Longitudinal (%) - Transverse (%)	0.55 (Maximum) 1.025 (Maximum)	✓	0.44 (Maximum) 0.86 (Maximum)	✓
Dimensional stability at 20°C - Longitudinal (%) - Transverse (%)	0.375 (Maximum) 0.60 (Maximum)	✓	0.31 (Maximum) 0.49 (Maximum)	✓
Resistance to impact by small diameter ball	20 N (Minimum)	✓	20 N (Minimum)	✓
Resistance to cracking	Not worse than 4	✓	Not worse than 4	✓
Resistance to scratching	2 N (Minimum)	✓	2 N (Minimum)	✓
Resistance to staining	Not worse than 5	✓	Not worse than 5	✓
Resistance to color change (wood standards) - In Xenon arc light - In enclosed carbon arc light	Not worse than 6 Not worse than 5	✓	Not worse than 6 Not worse than 5	✓
Resistance to cigarette burns	Not worse than 3	✓	Not worse than 3	✓
Resistance to steam	Not worse than 4	✓	Not worse than 4	✓
Appearance	Should be free from foreign particles	✓	Should be free from foreign particles	✓

Grades: General and fire retardant [FR]

Types: Standard, post forming, compact, cabinet liners, backer

Size: 2440mm x 1200mm

Thickness: 1mm (+- 10%)

SONOVA Highlight: Design from Genuine imported base paper

Manufactured using best quality kraft paper.

Use of best chemical raw materials for better flexibility & durability.

Care & Maintenance: Cleaning should be carried out with a soft moist cloth and warm soap solution.

Do not use detergents containing abrasive particle or excess soda.

Disclaimer: Customers are advised to reconfirm selected laminate when placing orders as our liability does not include claims arising from sample chip pasting error. Samples presented

are indicative of colour, pattern and surface finish but not of actual thickness. All metallic patterns series recommended for vertical application only.

Limited Warranty: ROYAL CROWN warrants that its products are reasonable free from manufacturing defects. The products when properly used, will comply, with normal deviation, to related

manufacturing specifications. This warranty shall be limited only to the original buyer for a period of care. ROYAL CROWN laminates are used for various applications, but the company will not be liable for improper use and / or any alteration to the product. It is recommended that the products must be inspected prior to installation and our liability will be limited to the extent of the cost of the products only. Without the possibility of control over the manufacturing of the finished products. The company does not assume obligations or liabilities arising from the furnishing, sale, installation or repair, use or subsequent sale of any product to any person or entity.



















Resistance: To surface wear immersion in boiling water, Dry Heat, Impact by small diameter ball, Cigarette burns, Staining Scratches, Color change in Xenon light.

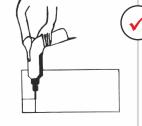
Maintenance: Clean with soap solution or House detergent, Adhesive should not be used, Avoid direct sunlight.

Note:

- Please check the Laminate sheet before use.
- No claim will be entertained after using Laminate sheet.



Do not use nail and hammer while cutting corner, grew, angle or design.



Only use a drill to cut such corners, grew, angle or design.